OUTPUT
Frequency
50 MHz
Level
+13 dBm ±2 dB into 50 ohms
STABILITY
Aging
1 x 10 ⁻⁶ per year
after 30 days operating, typical
Phase Noise L(f), Static
100 Hz -135 dBc/Hz
1 kHz -155 dBc/Hz
10 kHz -169 dBc/Hz
100 kHz -170 dBc/Hz
Temperature Stability
±5 x 10 ⁻⁷ , 0° to +50°C (Ref +25°C)
Harmonics
≤ -30 dBc
Spurious
≤ -90 dBc, excluding power
supply line related spurs
MECHANICAL
Dimensions
2 x 2 x 0.7"
Connectors
SMA(f) and solder pins on side
Packaging
Nickel-plated machined
aluminum case (CV-1A)
POWER REQUIREMENTS
Warm-Up Power
≤ 6 Watts for 5 minutes
Total Power
≤ 3 Watts at +25°C
Supply Voltage
+15 VDC ±5%
ADJUSTMENT
Mechanical Tuning
±4 x 10 ⁻⁶
Electrical Tuning
±2 x 10 ⁻⁷ , ±5 VDC
Negative slope

CRYSTAL
Туре
50 MHz SC-Cut (low-g)
Acceleration Sensitivity
≤ 5 x 10 ⁻¹⁰ /g per axis, typical

ENVIRONMENTAL Operating Temperature

0° to +50°C

Storage Temperature -40° to +85°C

OTHER Label

Use conventional label with the following information: 501-26249 (Current Rev.) 50 MHz Citrine

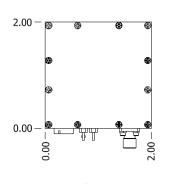
+15 VDC

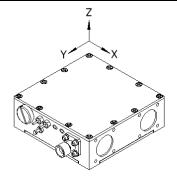
Serial # - Date Code

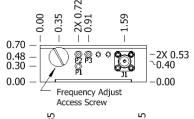
Test Data

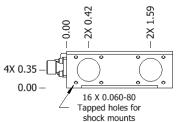
Output Level Phase Noise, Static Temperature Stability Harmonics, Spurious Power – Warm-up and Total Tuning – MT and ET

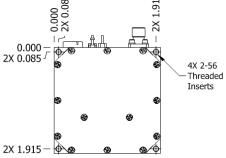
EV	DATE	REVISION RECORD	DWN	AUTH
-	09-06-12	Initial Release	PAC	











CV-1A				
Connector	Function			
P1 P2 P3 J1	Ground, Case Supply Voltage Electrical Tuning RF Output			

Connector numbers are for reference only and will not be marked on unit.



Wenzel Associates, Inc.

Austin, Texas

Standard 50 MHz-SC Citrine Crystal Oscillator

-							
P/N: 501-26249	Rev:	00.00.40		Drawn:		Ref: SPR	
Tolerances: (except as noted) Dimensions are in inches	0.XX Dec: ±0.03	0"	0.XXX Dec: ±0.010"	FSCM: 62821	F	Page 1 of 1	